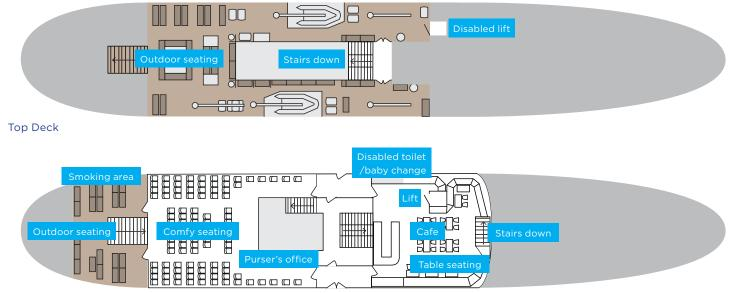
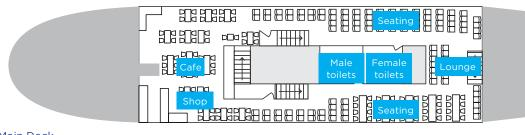
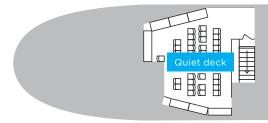
Scillonian III deck plans



Upper Deck



Main Deck



Lower Flats

SCILLONIAN III

Entered service	1977 (refitted 1998, 2013)
Capacity	486 (crew 18)
Length	68m (223ft)
Beam	11.85m (39ft)
Decks	4
Weight	1,255.25 gross register tons
Maximum speed	15.15kn (28.1km/h)
Range	1000 nautical miles (full speed)

www.islesofscilly-travel.co.uk

